### **ROAD SAFETY FOR PL-LITES**



# **Alighting Points**

- Every morning more than 350 cars come into the School
- To avoid traffic congestion, please use other alighting points at:
  - Carpark @ HDB Bk 138 (beside Maplewood Park)

• Carpark @ HDB Bk 134/135

Back gate of Primary School @ Jalan Lokam









# Help remind your parents

- Reduce vehicle speed and stay alert for pedestrians
- Cooperate with traffic marshal to ensure smooth and safe traffic flow
- Comply with traffic rules & drive safely (e.g. no illegal manoeuvres, turning into school from outer lane)
- Traffic Police has advised that extra demerit points will be given for traffic offences in school zone. Class monitor, please collect letter from Traffic Police for parents.


## Crossing @ Maplewood Park



### Watch out for vehicles before crossing



### **Cross only when the Green Man is on**




CRA-TONN

Wait for the next green man to appear if you are far behind many people waiting to cross the road.

### Listen to the traffic marshal



#### Do not use the side gate in the morning



Use Gate 2 instead help enhance safety and ease traffic at the Main Gate

#### Leave via bus stop gate during dismissal time



#### **Opening Hours**

GATE

On Mondays to Fridays except public and school holidays

- 6.30am to 7.30am
- 1.25pm to 3.30pm
- 3.30pm to 6.00pm only when it is raining


#### After 3:30 pm, exit using side gate. Do not walk through Main Gate




### Use the walkway outside PE room / Gym /SFE room



### Use the zebra crossing



### **Pick-up Point**



Do remind your parent to switch off the car engine if they have to wait for you in the carpark.

### COMMON CAUSES OF ACCIDENTS INVOLVING STUDENTS ARE:

#### Jaywalking

Dashing across the road





Standing on the centre line

Failing to use footways

#### **MORE CAUSES OF ACCIDENTS**

Disobeying traffic light signals

Not paying attention

Using the handphone on the road



Playing along roadside

Climbing over barriers

#### SIGNALISED PEDESTRIAN CROSSINGS

#### **Do not cross**



Do not start to cross (flashing green man) – It will turn red.









Countdown timers show the amount of time left for you to cross.

#### **CROSSING THE ROAD SAFELY**

Apply the kerb drill before crossing the road.

- Look Right
- Look Left
- Look Right Again



- Ensure all vehicles have stopped. R your hand High Up and Cross Briskly.
  - Raise your hand when crossing.
- Do not cross in between parked vehicles or in front of stationary vehicles.




#### Do not SMS or use gadgets like handphones or portable devices. Always be attentive and alert on road.









# For your safety, listen to the instructions of our traffic wardens.

Make their day by greeting them

#### REMEMBER

Life is precious. Use the roads responsibly. Keep yourself safe on the roads. Your loved ones are waiting for you at home.

> TOGETHER, WE CAN MAKE OUR ROADS SAFER.